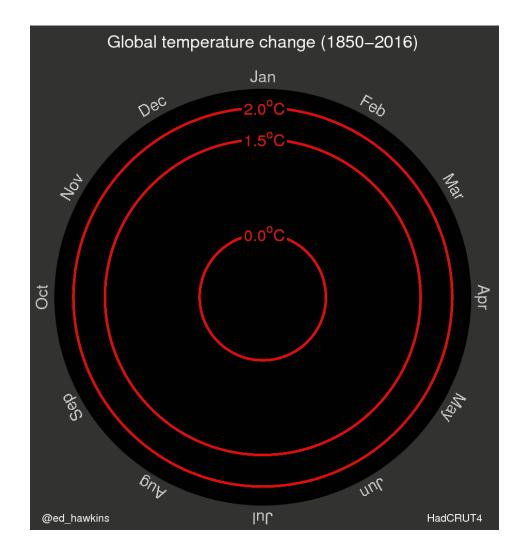
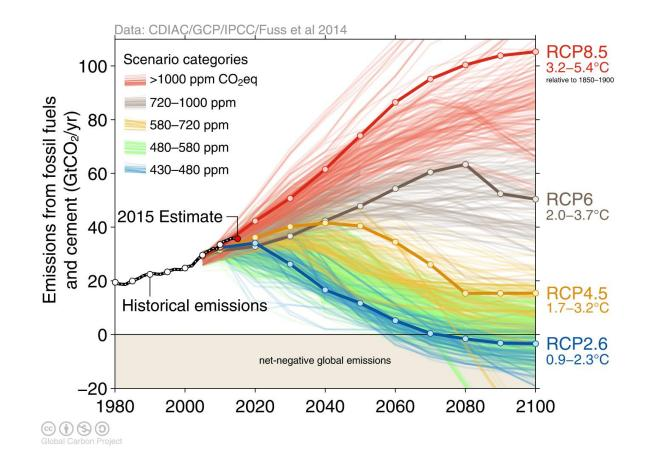
Climate Finance

São Paulo 28th June 2016 Senior Adviser Harald Francke Lund

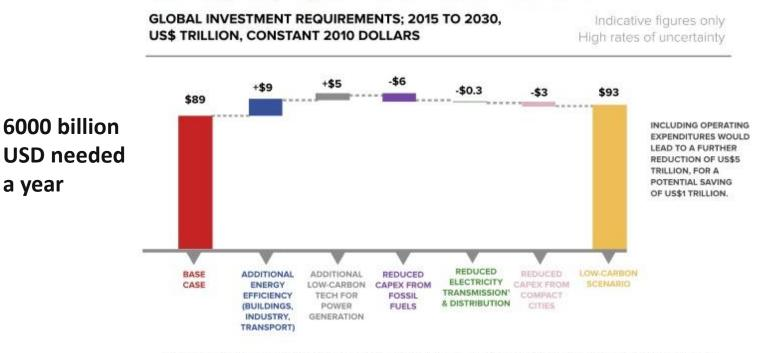
CICERO Senter for klimaforskning www.cicero.uio.no
Center for International Climate and Environmental Research - Oslo





CICERO
Senter for klimaforskning www.cicero.uio.no
Center for International Climate and Environmental Research - Oslo

INVESTMENT: Infrastructure capital spend is estimated to be marginally higher in a low-carbon scenario



Source: OECD (2006, 2012), IEA ETP (2012), modelling by Climate Policy Initiative (CPI) for New Climate Economy, and New Climate Economy analysis.

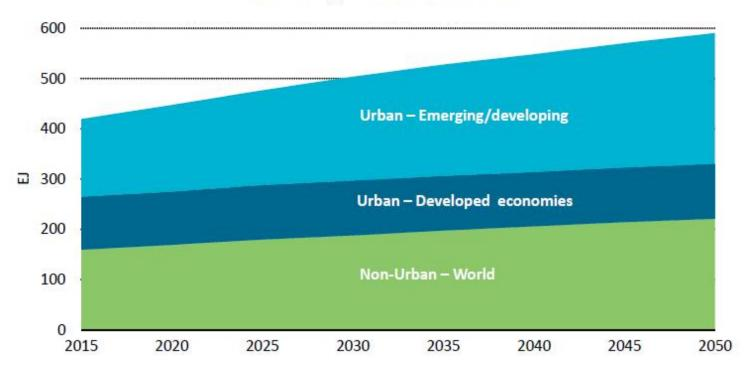
THE NEW CLIMATE ECONOMY

24



Cities in emerging/developing economies ETP will be critical

Final energy demand in the 4DS



Two-thirds of the growth in global energy demand to 2050 comes from cities in emerging and developing economies

© OECD/IEA 201

Background Report on Long-term Climate Finance

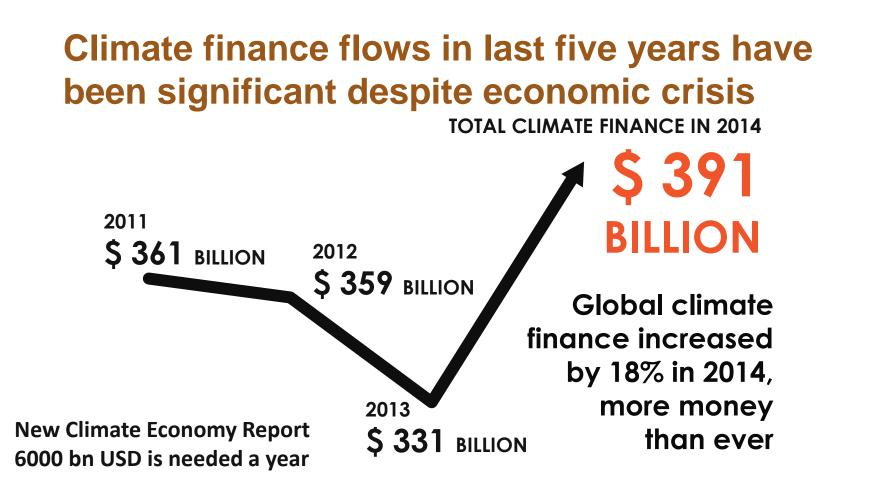
prepared for the German G7 Presidency 2015 by CICERO and Climate Policy Initiative



Federal Ministry for the Environment, Nature Conservation, Building and Nuclear Safety

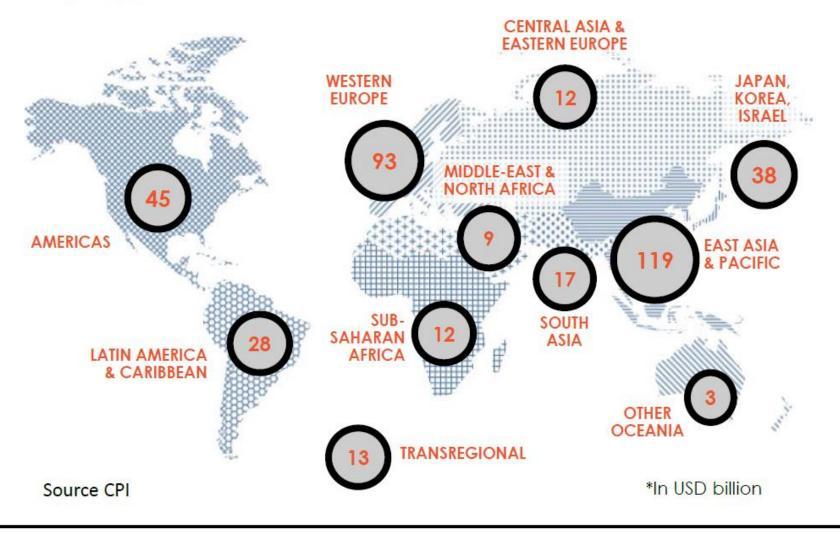


CICERO
Senter for klimaforskning
www.cicero.uio.no
Center for International Climate and Environmental Research - Oslo

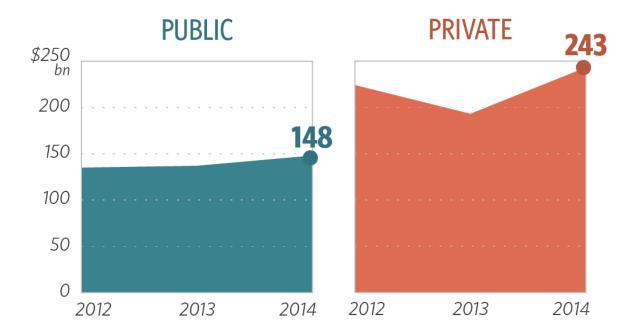


Source CPI

Climate finance has been growing strongly in developing countries



Public actors drive the climate finance system but private investment dominates

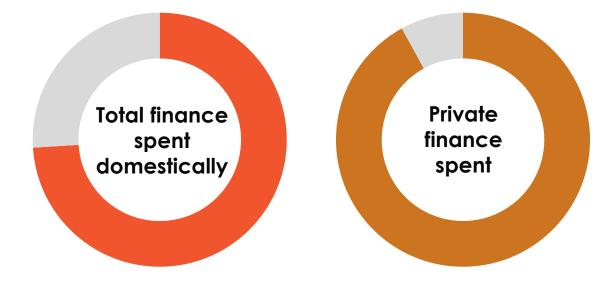


Source CPI

CICERO
Senter for klimaforskning
www.cicero.uio.no
Center for International Climate and Environmental Research - Oslo

Private investment is the biggest potential source of climate finance

92% of private finance is invested domestically.



Source CPI

Public frameworks and support are key

Private investors require robust and predictable regulatory frameworks


Public actors have a potent mix of policies, institutions and financial instruments that can balance costs and risks for private actors

A wide range of mitigation policies and instruments can drive low-carbon investment

New opportunities have emerged....

- Learning and public support has lead to reduced costs for most renewable energies
- Current low oil prices could present an opportunity to 'level' the playing field
- ...But a significant challenge remains
- Public support still favours brown investments
- USD 490 billion in 2014 in subsidies for fossil fuel consumption

Physical impacts & policy measures could have major impacts on investors



Senter for klimaforskning www.cicero.uio.no Center for International Climate and Environmental Research - Oslo

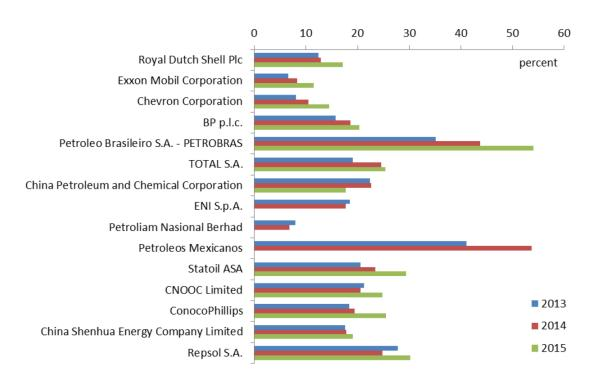
Bank of England

- Climate change could trigger financial instability if it causes severe damage to balance sheets (households, corporates, banks etc)
- Economic impact is likely to be less severe if the financial system has distrubuted climate risk efficiently (insurance and reinsurance)
- Increased reliance on bioenergy and weather changes could imapct volatility on food and energy prices



BANK OF ENGLAND

Staff Working Paper No. 603 Let's talk about the weather: the impact of climate change on central banks Sandra Batten,⁽¹⁾ Rhiannon Sowerbutts⁽²⁾ and Misa Tanaka⁽³⁾ Sudden and unexpected tightening of carbon emission policies could generate significant balance sheet lossess and financial instatbility



 An early redirection of private investments towards lowtechnologies is needed

Sources: Moody's and authors' calculations.

Note: The ratio is calculated as short-term plus long-term debt as a percentage of total assets. 2015 figures are presented where they were available.

Oil and gas sectors alone account for 12,5% of FTS 100 index

CICERO
Senter for klimaforskning
www.cicero.uio.no
Center for International Climate and Environmental Research - Oslo

Mark Carney head of FSB – Michael Bloomberg head of TCFD

- The Task Force on Climaterelated Financial Disclosures (TCFD) will develop voluntary, consistent climaterelated financial risk disclosures for use by companies in providing information to investors, lenders, insurers, and other stakeholders.
- Complete its work by end 2016





Building a better working world

Moody's



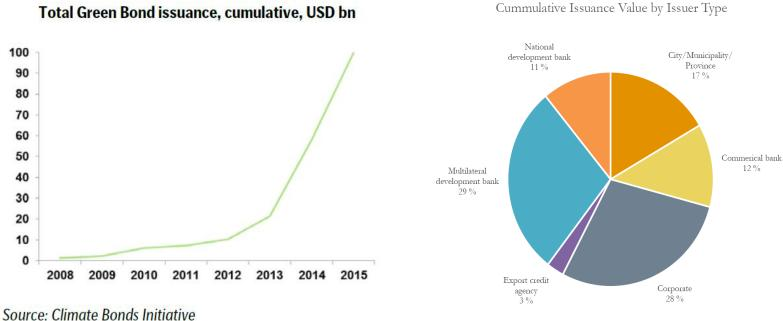
CICERO Senter for klimaforskning www.cicero.uio.no
Center for International Climate and Environmental Research - Oslo

GREEN BONDS



Why are green bonds important for climate change?

- Green Bonds are debt instruments that channel investments into green or climate friendly assets or activities.
- Provide up-front capital for large green infrastructure projects
- Attractive for large institutional investors
- Significant potential for growth: only 0,07% of global market is green



Total Green Bond issuance, cumulative, USD bn

Figure 1: Cumulative issuance value by issuer type (2007-2016 to date). Data source: CBI (2016).

2015 = 41,8 USD bn 2016 = 28,7 USD bn




Green Bond Principles (ICMA)

- The Green Bond Principles (GBP) voluntary process guidelines to enhance transparency and disclosure, and promote integrity in the Green Bond market
- 1. Use of Proceeds
- 2. Process for Project Evaluation and Selection
- 3. Management of Proceeds
- 4. Reporting

Climate information for investors

World-leading provider of second opinions on green bonds

http://www.cicero.uio.no/en/ posts/news/green-bondsand-environmental-integrity



CICERO
Senter for klimaforskning
www.cicero.uio.no
Center for International Climate and Environmental Research - Oslo

Insight from CICERO Second Opinions

- Governance matter
- Internal dialogue with environmental experts can benefit from issuing a green bond and obtaining a second opinion



Best practice in green bonds. Photo: Pixabay, Unsplash.

Shades of Green

Do the selected project categories meet expectations for a low-carbon and climateresilient future?

Dark green	Projects and solutions that realise the long-term vision of a low-carbon and climate-resilient future already today. Typically, this will entail zero- emission solutions and governance structures that integrate environmental concerns into all activities. Example projects include renewable energy projects such as solar or wind.
Medium green	Projects and solutions that represent steps towards the long-term vision, but are not quite there yet. Example projects include sustainable buildings with good (but not excellent) energy efficiency ratings.
Light green	Projects and solutions that are environmentally friendly but are not by themselves a part of the long-term vision. Example projects include energy efficiency improvements in fossil-based industry that result in short-term reductions of greenhouse gas emissions, and diesel-fuelled buses.
Brown	Projects that are in opposition to the long-term vision of a low carbon and climate-resilient future.

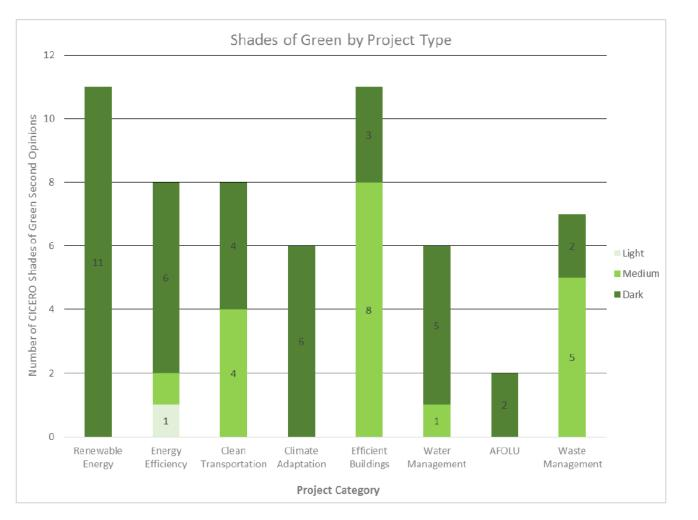


Figure 4: Number of CICERO second opinions by Shade of Green for each project type

Typical questions CICERO asks

- What are the issuer's climate and environmental policies, goals and achievements?
- Do the eligible projects include fossil fuel elements?
- Coordination of mitigation and adaptation activities?
- Will there be a lifecycle analysis of the projects?
- Policies towards subcontractors?
- Who selects the eligible projects? Are climate and environmental experts involved?
- Which information will be made available to investors and the public and how?
- Will there be any impact reporting?

°CICERO CLIMATE FINANCE



"CICERO's second opinion was a key part of the green bond model developed for the first World Bank Green Bond together with SEB in 2008, which has helped the market diversify with integrity. We look forward to continuing our collaboration with CICERO to expand the opportunities for investors to support climate finance." - Heike Reichelt, Head of Investor Relations and New Products

"We look forward to continuing to benefit from CICERO's climate expertise while sharing with them what metrics are most meaningful to investors. We have worked previously with CICERO on our impact reporting efforts in the green bond space and found they were able to interpret our needs as an investor and help us understand and evaluate environmental metrics." - Ashley Schulten, Head of Climate Solutions

BLACKROCK°

Major climate risk – water



- Sea level rise
- Droughts
- Extreme percipitation



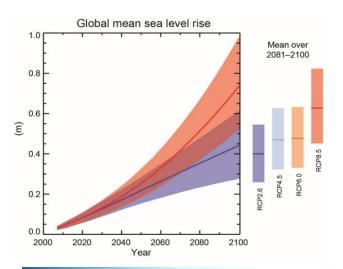


CICERO
Senter for klimaforskning www.cicero.uio.no
Center for International Climate and Environmental Research - Oslo

Sea level rise

Sea level rise -Mainly a long term problem -Vulnerable regions known

Several experts on sea level rise concerned about faster and larger sea level rise







CICERO
Senter for klimaforskning
www.cicero.uio.no
Center for International Climate and Environmental Research - Oslo

Droughts – heat waves

Influences food production

Wild fires increase

Influences work productivity







Scientific literature on observed changes somewhat variable

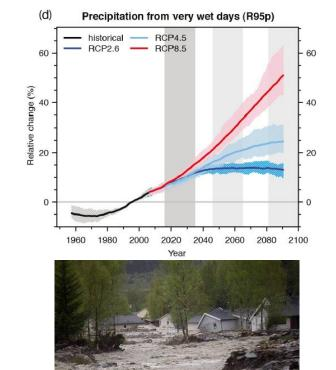
°CICERO CLIMATE FINANCE

CICERO
Senter for klimaforskning www.cicero.uio.no
Center for International Climate and Environmental Research - Oslo

Extreme precipitation

Will increase and observed to increase both in dry and wet regions

Precipitation on the wettest days will increase most



°CICERO CLIMATE FINANCE

CICERO Senter for klimaforskning www.cicero.uio.no
Center for International Climate and Environmental Research - Oslo

Extreme precipitation in populated areas

The extreme precipitation in Copenhagen 2. July 2011 caused damages for around 5 billion kroner

135 mm precipitation on 24 hours-30 mm in 10 minutes



Frequent examples from other cities



Thank you



°CICERO Senter for klimaforskning www.cicero.uio.no Center for International Climate and Environmental Research - Oslo